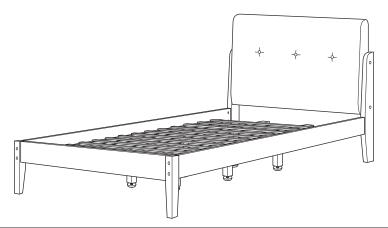
# TUCKER\_\_\_\_

# CODING - 656067



ISO 9001:2015

#### nesthouz.com

Read the instruction carefully. Remove all the wrapping material, staples and straps from the carton. Refer to the hardware and furniture part list for guidance. Be sure that you have all the parts before you start assembling. Place all the wooden furniture part on a clean and flat soft surface, such as carpet or rubbermat to prevent from scratches.

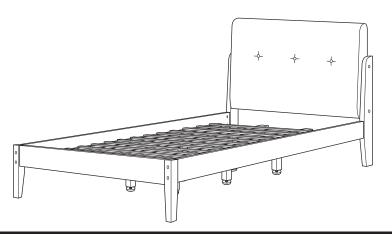
# CAUTION KEEP ALL THE PARTS OUT OF REACH OF CHILREN.

| NO | РНОТО     | HARDWARE LIST         | QTY |
|----|-----------|-----------------------|-----|
| А  | <u></u>   | JCBC Screw M6 x 100mm | 4   |
| В  |           | JCBC Screw M6 x 80mm  | 4   |
| С  | <b></b> _ | JCBC Screw M6 x 60mm  | 6   |
| D  |           | JCBC Screw M6 x 50mm  | 4   |
| Е  | (Dames    | CSK Screw M4 x 32mm   | 6   |
| F  |           | Barrel Nut M6 x 13mm  | 8   |
| G  |           | M4 Allen Key          | 1   |
| Н  | 0         | Wood Button           | 12  |
| ı  |           | Wood Dowel M10 x 30mm | 4   |
| J  |           | Adjustable M6 x 23mm  | 6   |

| ITEM | РНОТО   | PART LIST               | QTY |
|------|---------|-------------------------|-----|
| 1    | . + + + | Headboard               | 1   |
| 2    |         | Footboard               | 1   |
| 3    |         | Side Panel              | 2   |
| 4    |         | Bed Slat                | 1   |
| 5    |         | Bed Center Rail         | 2   |
| 6    |         | Bed Center Rail Support | 6   |
| 7    |         | Headboard Leg           | 2   |

#### **CODING**

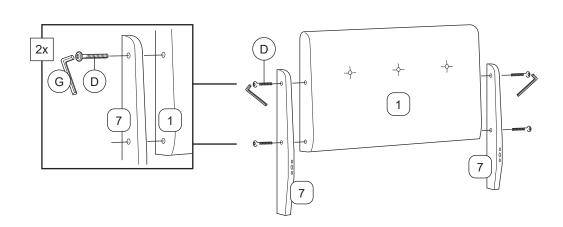
- 656067

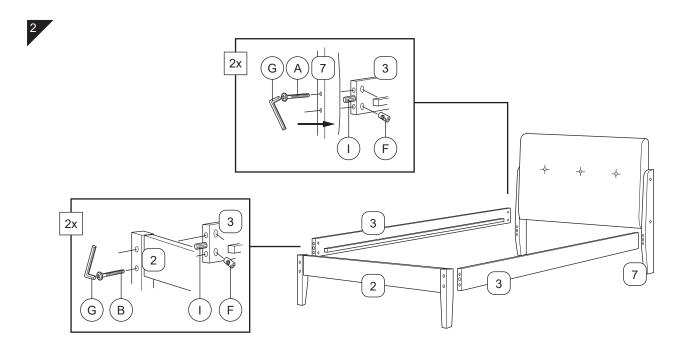


ISO 9001:2015 Reg. No. 000435-1-MY-1-QMS

## nesthouz.com

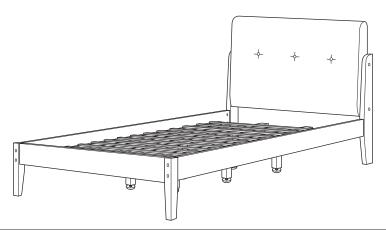






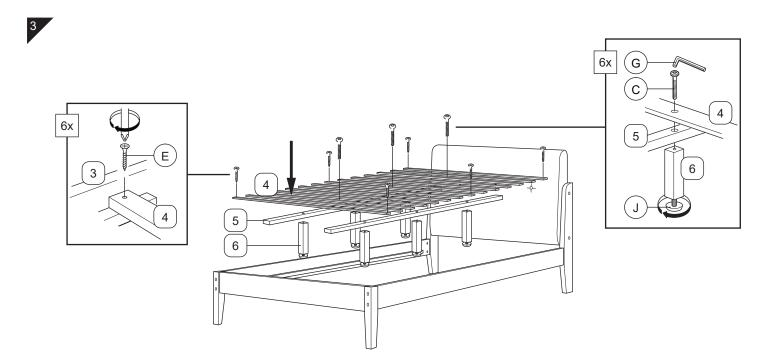
#### **CODING**

- 656067



ISO 9001:2015

## nesthouz.com



4

