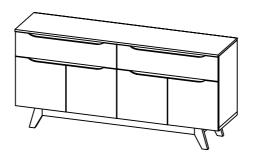
MANDO_

CODING

-345055 -345058

-345044 -345054



ISO 9001:2015

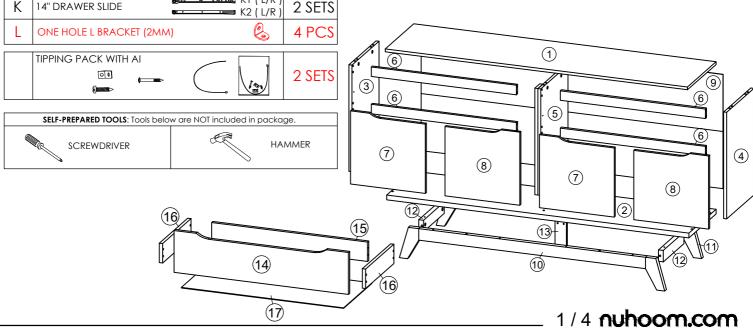
nuhoom.com

Read the instructions carefully. Remove all the wrappings, staples and straps from the carton. Refer to the hardware and furniture part list for guidance. Make sure that you have all the parts before you start assembling. Place all the wooden furniture parts on a clean, flat and soft surface, such as a carpet or rubbermat to prevent scratches.

CAUTION
KEEP ALL THE PARTS OUT OF CHILDREN'S REACH.

HARDWARE				
Α	MINI FIX A1 R A2 CC	A3 💬	10 SETS	
В	M8 X 30MM WOOD DOWEL		32 PCS	
С	M6 X 60MM CSK CAP WOOD SCREW		6 PCS	
D	ALLEN KEY M4		1 PC	
Е	M3.5 X 16MM C.B SCREW	O mm-	79 PCS	
F	M4 X 30MM C.B SCREW	**************************************	2 PCS	
G	M4 X 38MM C.B SCREW	()	28 PCS	
Н	5/8 NAIL	0	52 PCS	
ı	5/8 PVC NAIL LEG	0	5 PCS	
J	SOFT CLOSING 5/8 HINGES		8 PCS	
K	14" DRAWER SLIDE	∞ K1 (L/R) ■ K2 (L/R)		
L	ONE HOLE L BRACKET (2MM)	0	4 PCS	
	TIPPING PACK WITH AI			

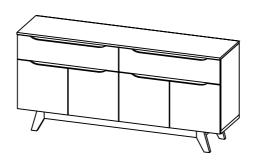
PART LIST		QTY
1	TOP PANEL	1 PC
2	BOTTOM PANEL	1 PC
3	SIDE PANEL (L)	1 PC
4	SIDE PANEL (R)	1 PC
5	CENTER PANEL	1 PC
6	BONE PANEL	4 PCS
7	DOOR PANEL (L)	2 PCS
8	DOOR PANEL (R)	2 PCS
9	BACK PANEL	1 PC
10	APRON BONE (FRONT)	1 PC
11	APRON BONE (BACK)	1 PC
12	APRON BONE	2 PCS
13	CENTER LEG	1 PC
14	DRAWER FRONT	2 PCS
15	DRAWER BACK	2 PCS
16	DRAWER SIDE	4 PCS
17	DRAWER BOTTOM	2 PCS



MANDO____

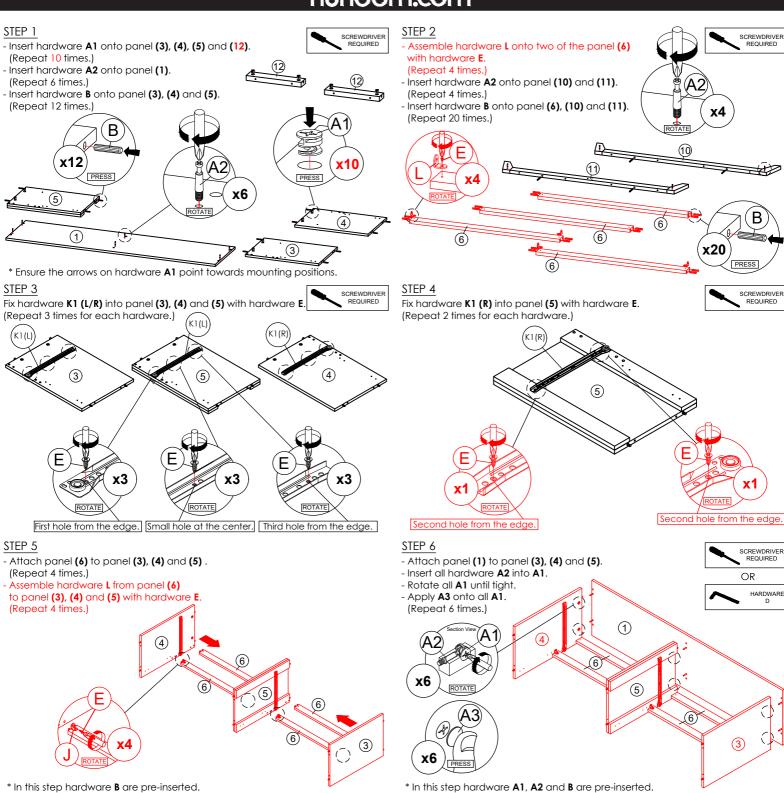
CODING

- 345044



ISO 9001:2015

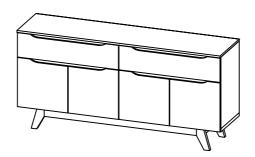
nuhoom.com



MANDO____

CODING

- 345044



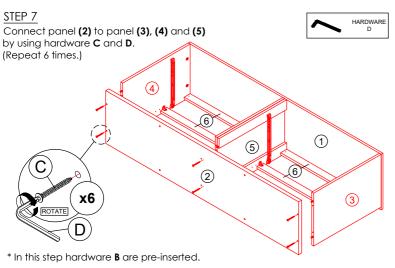
ISO 9001:2015

SCREWDRIVER REQUIRED

SCREWDRIVER REQUIRED

hoom.com

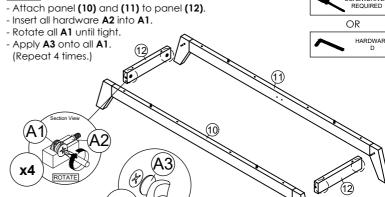
STEP 8





Assemble panel (13) with panel (11) by using hardware F. (Repeat 2 times.)

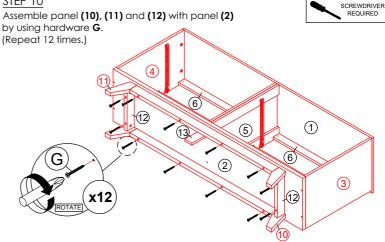


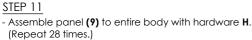


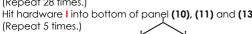
* In this step hardware A1, A2 and B are pre-inserted.

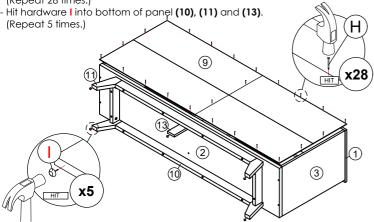
STEP 10

Assemble panel (10), (11) and (12) with panel (2) by using hardware G.





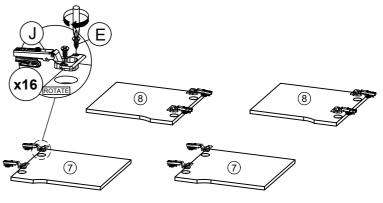






HAMMER REQUIRED

Fix hardware J onto panel (7) and (8) by using hardware E. (Repeat 2 times for each hardware.)

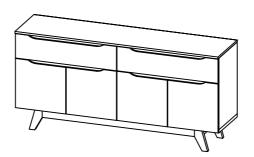




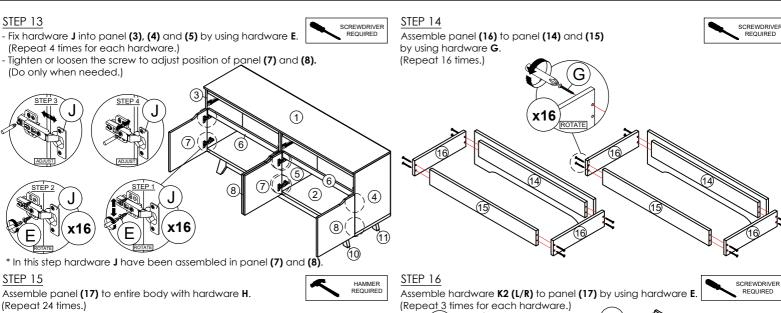
MANDO____

CODING

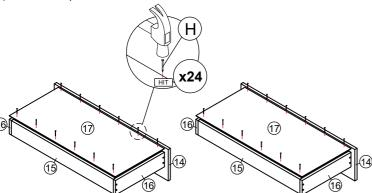
- 345044

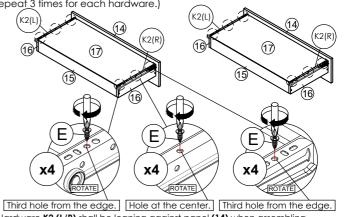


ISO 9001:2015









*Hardware ${\rm K2}$ (L/R) shall be leaning against panel (14) when assembling.

STEP 17

Put all the drawer in place along the drawer slides.

