CARTER

CODING - 231268



ISO 9001:2015

nesthouz.com

Read the instructions carefully. Remove all the wrappings, staples and straps from the carton. Refer to the hardware and furniture part list for guidance. Make sure that you have all the parts before you start assembling. Place all the wooden furniture parts on a clean, flat and soft surface, such as a carpet or rubbermat to prevent scratches.

CAUTION

KEEP ALL THE PARTS OUT OF CHILDREN'S REACH.

ITEM	PHOTO	HARDWARE NAME	QTY	ITEM	РНОТО	PART NAME	QTY
(\mathbb{P})	aaaaaaa 🛛 🔘	JCBC BOLT M6 X 80MM (BLK)	4 (+1 extra)	1		FRONT LEG	1
B	aanaa ()	JCBB BOLT M6 X 20MM (BLK)	4 (+1 extra)				
\odot		BARREL NUT 6 X 13MM	4 (+1 extra)	2		BACK LEG	1
0	<uuia< td=""><td>PH M5 x 32MM (BLK)</td><td>6 (+2 extra)</td></uuia<>	PH M5 x 32MM (BLK)	6 (+2 extra)				
E		WOOD DOWEL 10 X 30MM	4 (+1 extra)				
F		ALLEN KEY M4 (BALL SHAPE)	1	3	0	CHAIR BACK	1
6	()	ADJUSTABLE SCREW	4 (+1 extra)				
						SIDE STRECHER	
				4	<u> </u>		2
				5		CHAIR SEAT	
				J			1

CARTER

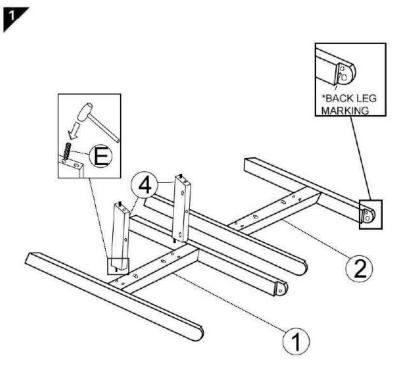
CODING - 231268

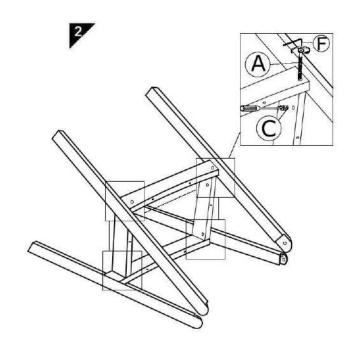
3

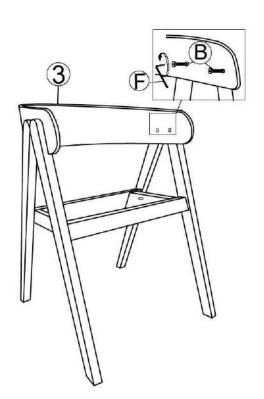


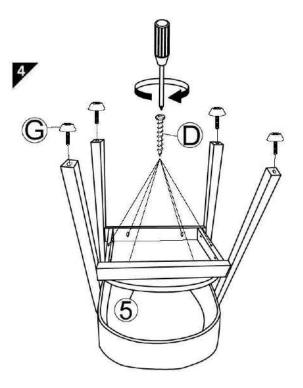
ISO 9001:2015 Reg. No. 000435-1-MY-1-OMS

nesthouz.com









2/2 nesthouz.com